National Assessment and Accreditation Council (NAAC) Student Satisfaction Survey

Key Indicator - 2.7.1

Under Criterion II of Teaching – Learning and Evaluation

Guidelines for Students

NAAC (National Assessment and accreditation council) is conducting a Student Satisfaction Survey regarding Teaching – Learning and Evaluation, which will help to upgrade the quality in higher education. A student will have to respond to all the questions given in the following format with her/his sincere effort and thought. Her/his identity will not be revealed.

| A) Please | conf | irm this | is the first | and only t | ime yo | u ansv | ver this survey. | |
|-----------|------|-----------|-----------------------|------------------------------------|--------|--------|------------------|--|
| | a) | Yes | | b) No | | l | | |
| B) Age: | | | C) College | Name: | | | | |
| D) Gende | er: | a) Fema | ale 🗆 b) l | Male | | c) T | ransgender | |
| a) | Bach | 1 0 | m are you b) I e) 0 | Master's | iow? |) | c) MPhil | |
| a) | Arts | ct area a | , | rently pursi Commerce e) Oth | | | c) Science | |

Instructions to fill the questionnaire

- All questions should be compulsorily attempted.
- Each question has five responses, choose the most appropriate one.
- The response to the qualitative question no. 21 is student's opportunity to give suggestions or improvements; she/he can also mention weaknesses of the institute here. (Kindly restrict your response to teaching learning process only)

Criterion II - Teaching-Learning and Evaluation

Student Satisfaction Survey on Teaching Learning Process

Following are questions for online student satisfaction survey regarding teaching learning process.

| 1. | How much of the syllabus was covered in the class? |
|----|--|
| | 4 – 85 to 100% |
| | 3 – 70 to 84% |
| | 2 – 55 to 69% |
| | 1–30 to 54% |
| | 0 –Below 30% |
| | |

- 2. How well did the teachers prepare for the classes?
 - 4 –Thoroughly
 - 3 Satisfactorily
 - 2 Poorly
 - 1 Indifferently
 - 0 Won't teach at all
- 3. How well were the teachers able to communicate?
 - 4 Always effective
 - 3 Sometimes effective
 - 2 Just satisfactorily
 - 1– Generally ineffective
 - 0– Very poor communication
- 4. The teacher's approach to teaching can best be described as
 - 4– Excellent
 - 3 Very good
 - 2 Good
 - 1 Fair
 - 0-Poor

- 5. Fairness of the internal evaluation process by the teachers. 4 Always fair
 - 3 Usually fair
 - 2 Sometimes unfair
 - 2 Sometimes unfair 1 – Usually unfair
 - 0- Unfair
- 6. Was your performance in assignments discussed with you?
 - 4 Every time
 - 3 Usually
 - 2 Occasionally/Sometimes
 - 1 Rarely
 - 0– Never
- 7. The institute takes active interest in promoting internship, student exchange, field visit opportunities for students.
 - 4-Regularly
 - 3 Often
 - 2 Sometimes
 - 1 Rarely
 - 0-Never
- 8. The teaching and mentoring process in your institution facilitates you in cognitive, social and emotional growth.
 - 4-Significantly
 - 3 Very well
 - 2 Moderately
 - 1 Marginally
 - 0– Not at all
- 9. The institution provides multiple opportunities to learn and grow.
 - 4 Strongly agree
 - 3 Agree
 - 2 Neutral
 - 1 Disagree
 - 0- Strongly disagree

- 10. Teachers inform you about your expected competencies, course outcomes and programme outcomes.
 - 4 -Every time
 - 3 Usually
 - 2– Occasionally/Sometimes
 - 1 Rarely
 - 0– Never
- 11. Your mentor does a necessary follow-up with an assigned task to you.
 - 4 -Every time
 - 3 Usually
 - 2 Occasionally/Sometimes
 - 1 Rarely
 - 0 I don't have a mentor
- 12. The teachers illustrate the concepts through examples and applications.
 - 4 -Every time
 - 3 Usually
 - 2 Occasionally/Sometimes
 - 1–Rarely
 - 0 Never
- 13. The teachers identify your strengths and encourage you with providing right level of challenges.
 - 4 Fully
 - 3 Reasonably
 - 2 Partially
 - 1 Slightly
 - 0- Unable to
- 14. Teachers are able to identify your weaknesses and help you to overcome them.
 - 4 Every time
 - 3 Usually
 - 2 Occasionally/Sometimes
 - 1 Rarely
 - 0 Never

- 15. The institution makes effort to engage students in the monitoring, review and continuous quality improvement of the teaching learning process.
 - 4 Strongly agree
 - 3 Agree
 - 2 Neutral
 - 1 Disagree
 - 0 Strongly disagree
- 16. The institute/ teachers use student centric methods, such as experiential learning, participative learning and problem solving methodologies for enhancing learning experiences.
 - 4 To a great extent
 - 3 Moderate
 - 2 Some what
 - 1 Very little
 - 0 Not at all
- 17. Teachers encourage you to participate in extracurricular activities.
 - 4 Strongly agree
 - 3 Agree
 - 2 Neutral
 - 1 Disagree
 - 0 Strongly disagree
- 18. Efforts are made by the institute/ teachers to inculcate soft skills, life skills and employability skills to make you ready for the world of work.
 - 4 -To a great extent
 - 3 Moderate
 - 2 Some what
 - 1 Very little
 - 0 Not at all
- 19. What percentage of teachers use ICT tools such as LCD projector, Multimedia, etc. while teaching.
 - 4 Above 90%
 - 3 70 89%
 - 2 50 69%
 - 1 30 49%
 - 0 Below 29%

| 20. The overall quality of teaching-learning process in your institute is very good. 4 –Strongly agree 3 – Agree 2 – Neutral 1 – Disagree 0 – Strongly disagree | |
|--|-----------|
| 21. Give three observation / suggestions to improve the overall teaching – learning exin your institution. | kperience |
| a) | |
| b) | |
| | |

c)



Student Satisfaction Survey

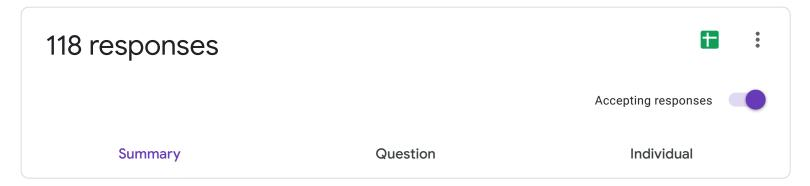


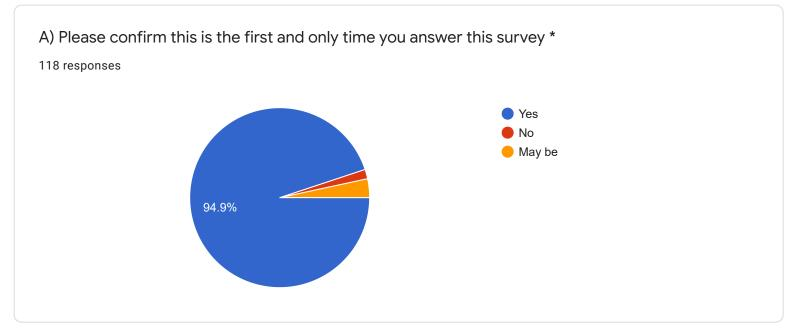


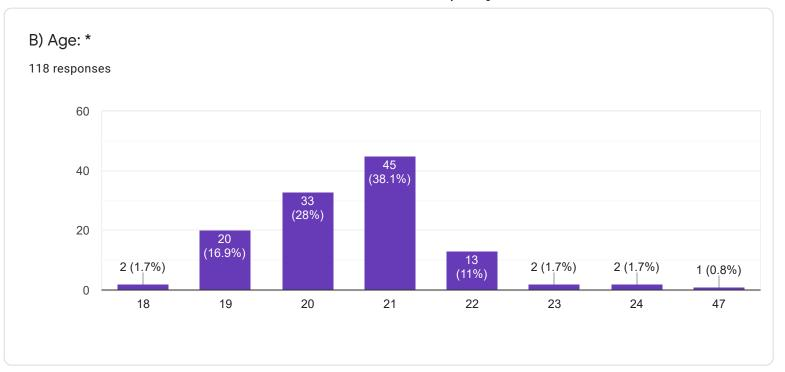


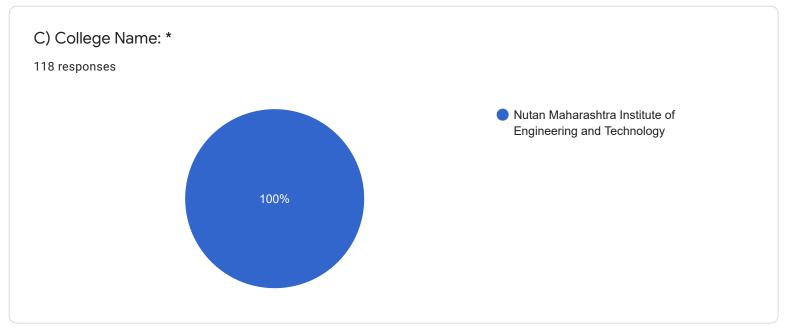
Questions

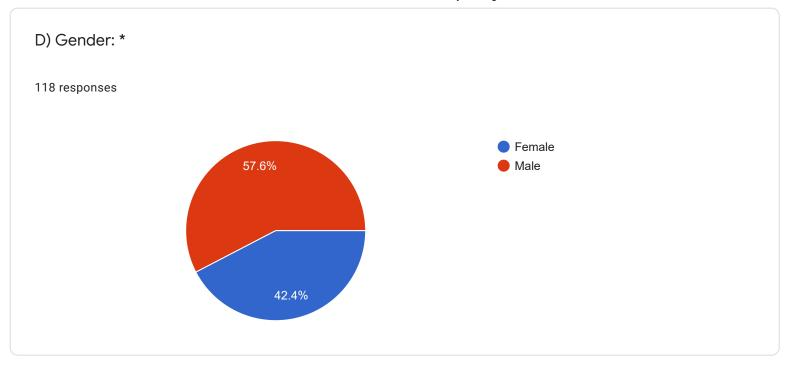
Responses 118

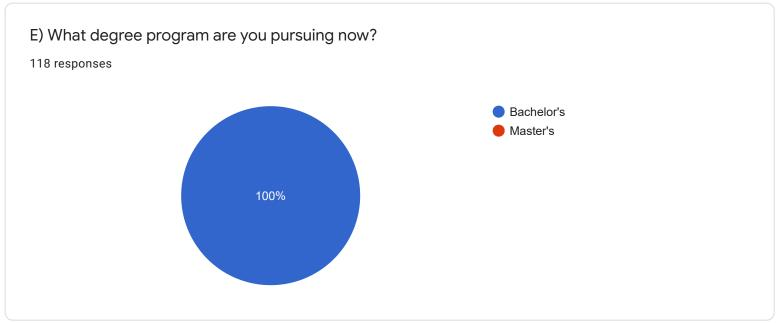




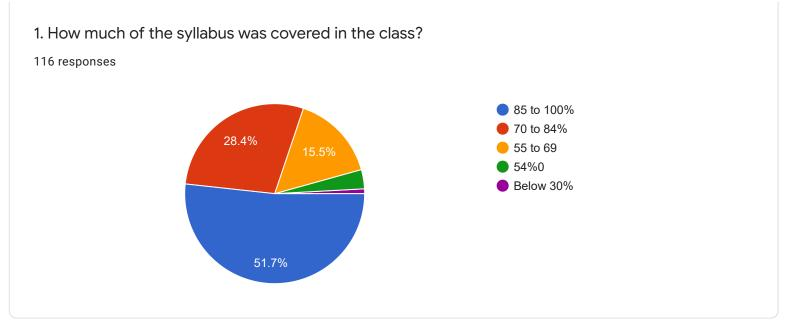


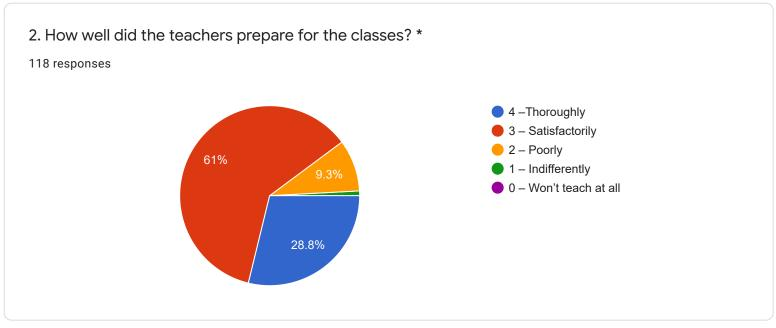


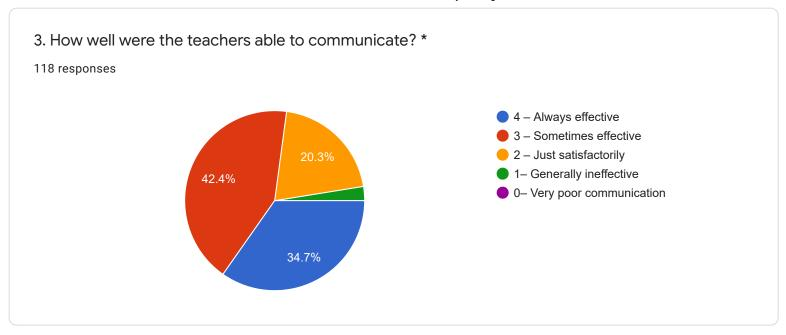


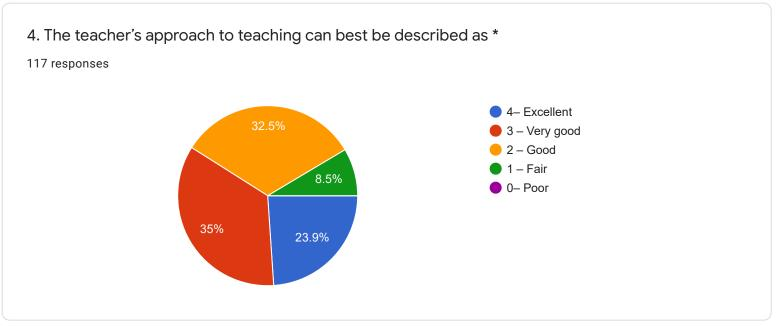


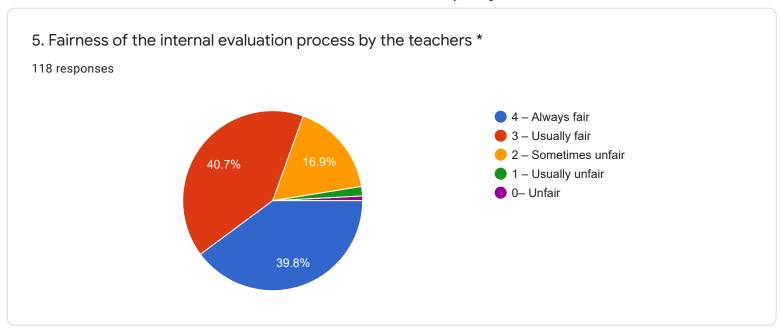
Criterion II – Teaching–Learning and Evaluation

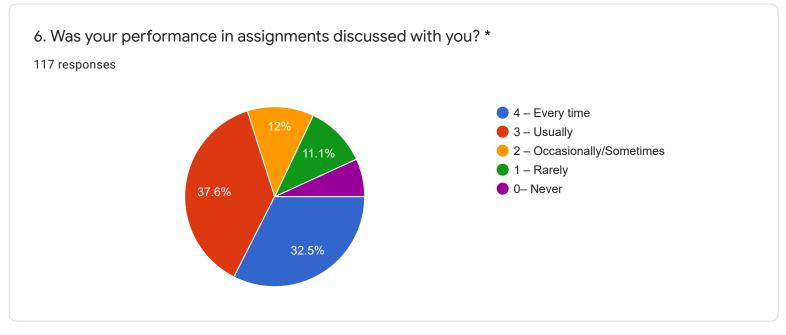






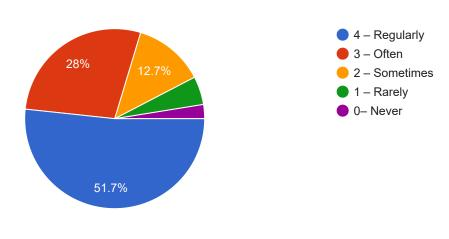


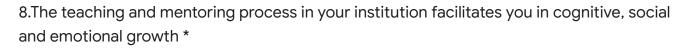




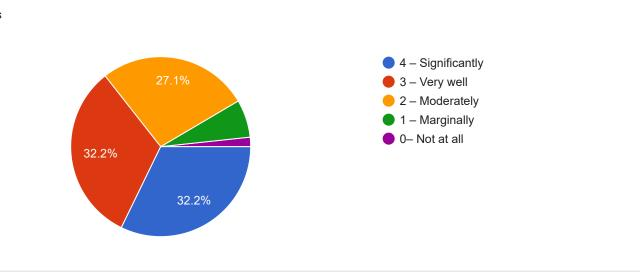
7. The institute takes active interest in promoting internship, student exchange, field visit opportunities for students. *

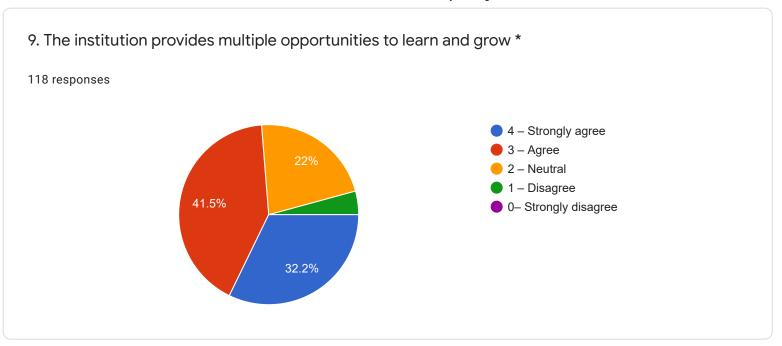
118 responses

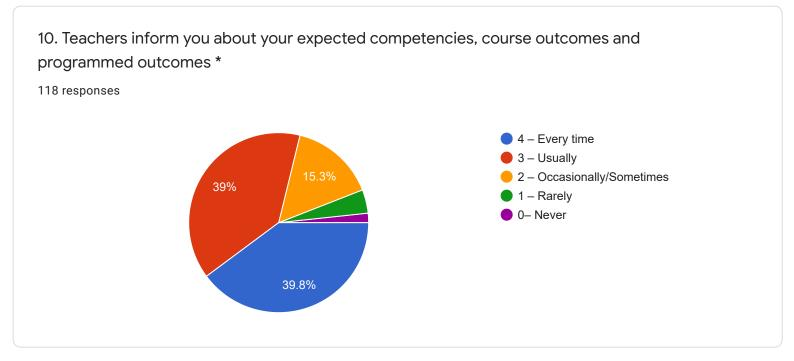


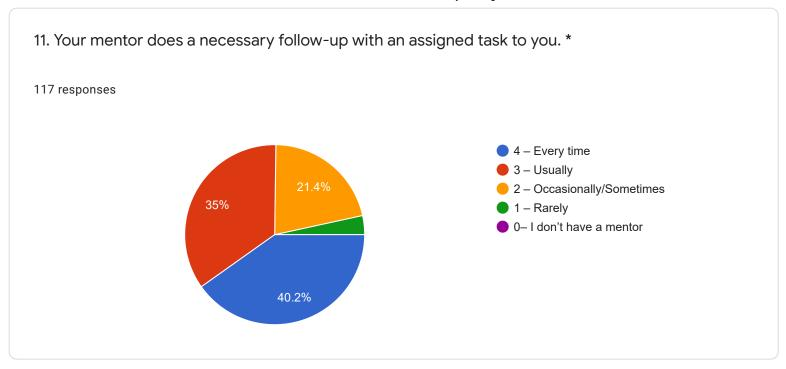


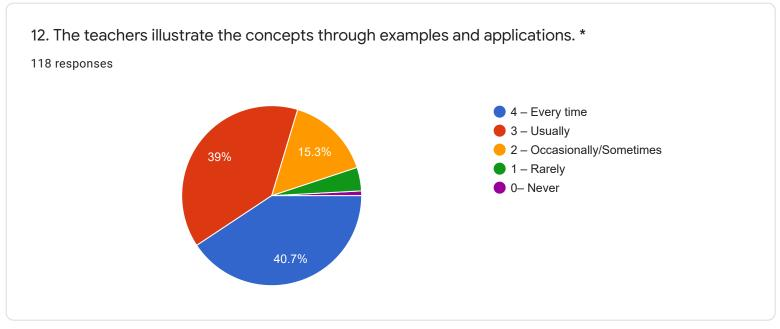
118 responses





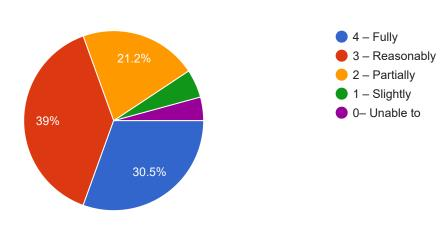


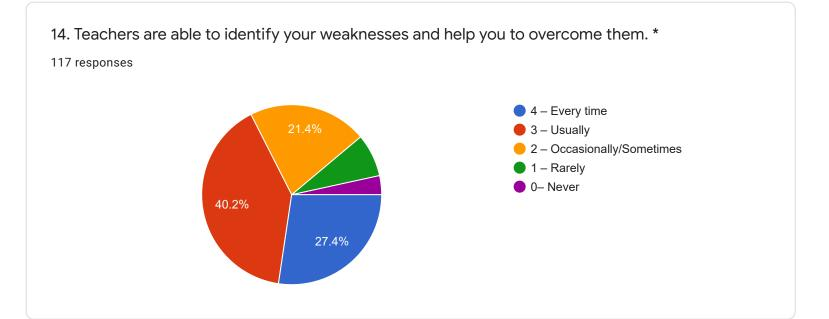




13.The teachers identify your strengths and encourage you with providing right level of challenges *

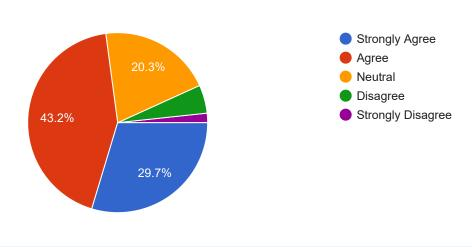
118 responses

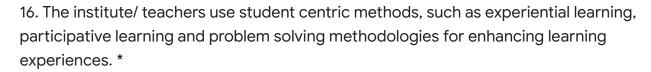




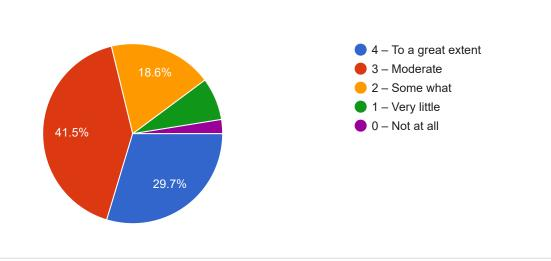
15. The institution makes effort to engage students in the monitoring, review and continuous quality improvement of the teaching learning process *

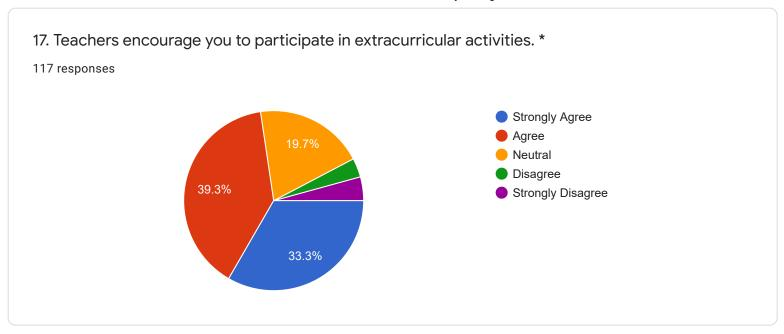
118 responses

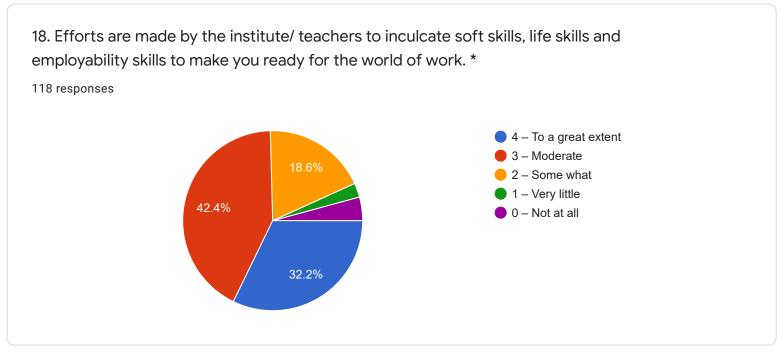




118 responses







19. What percentage of teachers use ICT tools such as LCD projector, Multimedia, etc. while teaching *

118 responses

